Coral Pink Sand Dunes State Park

Junior Ranger Activity Guide



Utah State Parks

.....

Things to remember while visiting Coral Pink Sand Dunes State Park:

Don't feed the animals.



Be kind to all visitors using the dunes.

Drink plenty of water, even if you don't feel thirsty.



Don't put your hands or feet under rocks - snakes and scorpions live there.



Please keep your pet on a leash.

Have fun and play in the sand!



There are 2 ways to become a Coral Pink Sand Dunes Junior Ranger.

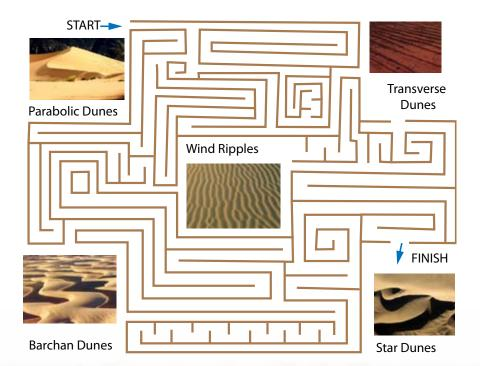
The first way is: if you are between ages 3-7 complete at least 3 activities in this book. If you are between ages 8-12 complete at least 6 activities. It is okay to ask your parents for help. Next, collect a small bag of litter while you are walking around the sand dunes. Litter from your car does not count. Trash bags are available at the Ranger Station. When you have finished the activities and collected the litter, give your book to a ranger so they can sign it.

The second way to become a Junior Ranger is to attend a ranger program. Bring this booklet to the program and have the ranger sign it after the program.




The A-MAZE-ing Sand Dunes

The loose sand at Coral Pink Sand Dunes State Park is easily moved by the wind and shaped into different kinds of dunes. See if you can get from the Parabolic Dune to the Star Dune. But you must first pass through the transverse dunes, wind ripples, and barchan dunes.



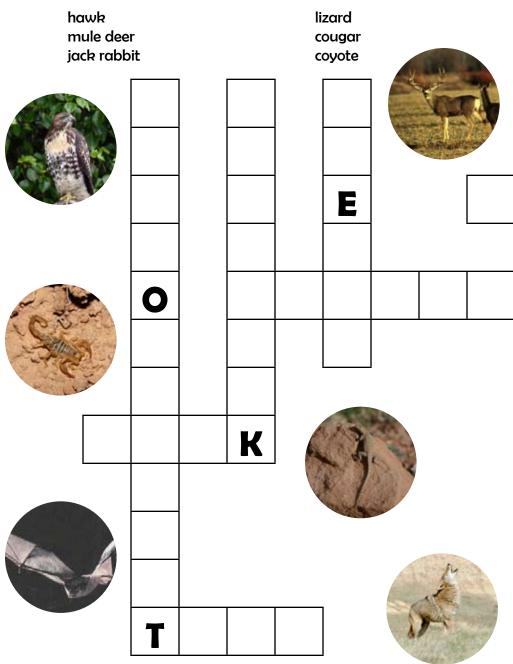
Most of the animals at Coral **Track Match** Most of the animals at Coral Pink Sand Dunes are nocturnal. This means they are mostly ac-

tive at night and you may not see them. Their footprints are evidence of their presence. Can you match the tracks with the animal that made it?



CROSSWOB

Write the names of these animals in the boxes they belong:



ND PUZZLE





This small creature can only be found at Coral Pink Sand Dunes State Park. It is an endangered species. Connect the dots to find out what it is, then write the name below.



8.5

OHV Safety

OHV riding at Coral Pink Sand Dunes is fun! But remember Safety First! You must follow the rules and wear safety gear while you ride.


The Rules

While riding, stay 10 feet away from plants and 100 feet away from people on foot.

All riders must have an orange whip flag on their vehicle.

If you're under 16 years old, you must take a safety class before you ride an OHV. If you're under 8 years old, you'll have to wait until you're older.

Safety Gear



- 1 Helmet
- **2** Goggles
- **3** Long Sleeve Shirt
- 4 Lights on the OHV

5 Boots**6** Whip Flag**7** Gloves

Plant Walk

Take a walk on the nature trail that starts at the top of the boardwalk. Compare the plants you see with the ones listed here and check the box when you find a match!



Yucca American Indians used this plant to make baskets and footwear.



Gambel Oak These trees protect wildlife, giving animals shelter and food.



Big Sagebrush This is a common plant eaten by many different animals.



Mormon Tea The stems and leaves of this plant were used by American Indians and early pioneers as a medicinal drink.



Pinion Pine The cones on this tree contain pine nuts.



Mules Ear

This plant emits a strong scent. Generally, animals do not eat this plant.



